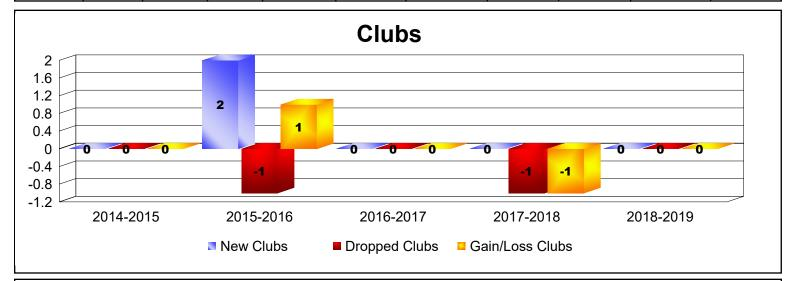
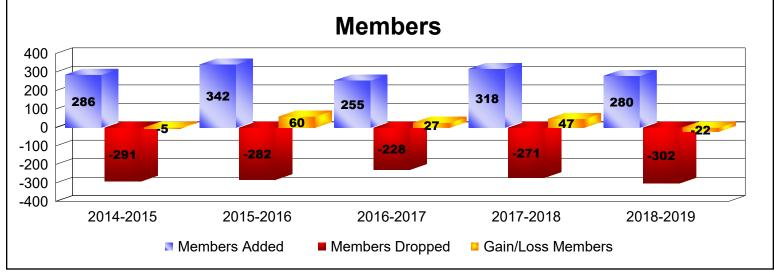
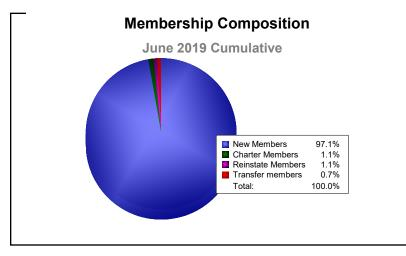
District 354 G

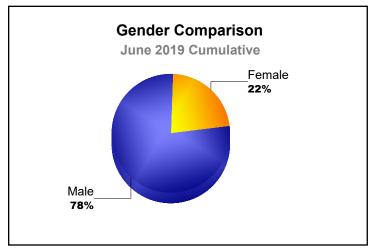
As of June 2019 Cumulative

Year	New Clubs	Dropped Clubs	Gain/ Loss Clubs	New Members	Charter Members	Reinstate Members	Transfer Members	Total Member Added	Total Members Dropped	Gain/ Loss Members
2014-2015	0	0	0	276	1	7	2	286	-291	-5
2015-2016	2	-1	1	272	65	5	0	342	-282	60
2016-2017	0	0	0	247	1	7	0	255	-228	27
2017-2018	0	-1	-1	309	0	9	0	318	-271	47
2018-2019	0	0	0	272	3	3	2	280	-302	-22
Average	0	0	0	275	14	6	1	296	-275	21









MBR0065 Page 1 of 1 10/23/2019 1:29:21PM